

The latest technology, the best materials and production control at each stage, as well as, our own research laboratories are the guarantees of quality.



Service

Professional and fast service is Drutex's calling card, which has been setting trends in pre- and post- sale customer services for many years now.



The doors are equipped with reliable fittings and locks, which ensures security.



Smart Home

Intelligent control of doors, windows, roller shutters, venetian blinds, mosquito nets, gates, wickets, and lighting by means of a smartphone.



31 Leborska Street, 77-100 Bytow +48 59 822 91 01

——— SINCE 1985 ———

The information presented in this advertising material are informative and illustrative only. The product specification should be verified with the technical data specified by the manufacturer.







MADE OUT OF PASSION AND EXPERIENCE





ALUMINIUM DOORS

MB-86 SI System	06
MB-79N SI+ System	08
MB-45 System (cold)	10
nfill Designs	16
Extra Equipment	32
Colour Scheme	34



PVC DOORS

Iglo Energy	42
Iglo 5	44
Infill Designs	46
Veneer Colours	52



WOODEN DOORS

Softline 68	60
Colour Scheme	62



EXTRAS

Glass	66
Sandblasted Glass	68
Pull Handles	72
Handles	74
Access Control	76
Thresholds	78
Extra Equipment	82



EXTRA POSSIBILITIES

Doors with Extra Security Equipment	84
Fire-Rated Doors	86
Door Constructions	88
Anti-Panic Fittings	90
Door Mullions in:	
Aluminium and PVC	92
Wooden Doors	96

SYSTEM COMPARISON 98

SEE ALSO 100



ALUMINUM DOORS

Drutex aluminium doors are a great choice for supporters of innovative technologies, with varied arrangement and utility possibilities, modern design and security. Components and equipment, used in the process of production, combined with the highest quality standards, allowed to create products that meet the ideas and needs of the most demanding customers.

INFILLS --- EXTRAS --- COLOUR SCHEME



MB-86 SI SYSTEM

Exterior doors in this system, with a threshold equipped with a thermal break, are characterised not only by exceptional quality in terms of thermal insulation, but also durability. Hence these doors are recommended for energy-saving constructions.

TECHNICAL DATA




77 mm



 $Ud = 0.9 W/(m^2K)^*$

www.drutex.eu





SYSTEM STRUCTURE

The profiles have a three-chamber structure with a structural depth of door sections of 77 mm and a thermal break made of polyamide reinforced with fiberglass.

Extra Options Available:



Swisspacer Ultimate warm spacing edge in 3 colour variants.



3-winged, roller and hidden hinges (invisible when the door is closed).



Sidelights (pp. 88-89).



A wide range of RAL colours, special colours and structures (pp. 34-35).



Both-side alignment.

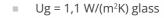


15 mm to 60 mm thick infill (glass), 77 mm thick overlay panel, and 36 mm thick batch panel.

S As Standard:

- 3-point espagnolette
- 3 two-winged hinges





- warming insert
- RAL 7016 and 9016 matt paint
- threshold with a thermal break
- aluminium handle
- mounting insert.

77 mm thick both-side aligned batch panel.



Glass with increased acoustic insulation, toughened, laminated (safety and anti-burglary), ornamental, sun protective, and sandblasted glass.



An espagnolette with a motor, equipping it to work with a smart access system.



A "day/night" type of espagnolette (recommended when choosing a pull handle).



Smart Home





MB-79N SI+ SYSTEM

Single or double leaf doors made in this system meet increased thermal and acoustic requirements, which can be attributed to its structure with applied sealing including a threshold with a thermal break.

TECHNICAL DATA





 $Ud = 1,0 W/(m^2K)^*$

www.drutex.eu



SYSTEM STRUCTURE

The structural depth of the leaf sections and the frame is the same and amounts 70 mm. The structure provides for alignment with both of the sections either from the outside or from the inside. The leaf profiles dilate so that thermal strains, which occur during use, are eliminated.

Extra Options Available:



Swisspacer Ultimate warm spacing edge in 3 colour variants.



3-winged, roller and hidden hinges (invisible when the door is closed).



Sidelights (pp. 88-89).



A wide range of RAL colours, special colours and structures (pp. 34-35).



16 mm to 54 mm thick infill (glass) and 36 mm thick batch panel.





An espagnolette with a motor, equipping it to work with a smart



Glass with increased acoustic insulation, toughened, laminated (safety and anti-burglary), ornamental, sun protective, and sandblasted glass.



A "day/night" type of espagnolette (recommended when choosing a pull handle).








MB-45 SYSTEM (COLD)

Doors in this system, due to the construction of one-chamber profiles without a thermal break, are recommended mainly for inside buildings in places which do not need to meet high thermal insulation parameters e.g. for building partition walls, vestibules, showcases, checkout counters, or glass-cases.

TECHNICAL DATA







SYSTEM STRUCTURE

The depth of the leaf and frame sections, amounting to 45 mm in both of these elements, allows for aligned surfaces results. The narrow profile gives a visual lightness to the construction, which perfectly fits into the current design trends.

Extra Options Available:



Swisspacer Ultimate warm spacing edge in 3 colour variants.



3-winged hinges.



Single 6 mm thick glass.



A wide range of RAL colours, special colours and structures (pp. 34-35).



6 mm to 24,5 mm thick infills.

S As Standard:

- 3-point espagnolette
- 3 two-winged hinges
- threshold
- RAL 7016 and 9016 matt paint
- aluminium handle
- mounting insert.





Brush as additional option.

MORE INFORMATION



Glass with increased acoustic insulation, toughened, laminated (safety and anti-burglary), ornamental, sun protective, and sandblasted glass.




Sidelights (pp. 88-89).



ALUMINIUM SYSTEM





MB-79N SI+ System



ALUMINIUM SYSTEM





MB-86 SI System





In the aluminium doors offer, Drutex has several dozen infill models available, with glazing or stainless steel applications. Due to the wide range, doors can be perfectly designed to compliment the building style and architecture. Varied colour options, depending only on the client's taste, enables almost infinite arrangement possibilities. 4-glass package as standard.



Panels without cutters may be equipped with steel application.











Possible to order in mirror image. Wood design only from the outside.









WASHINGTON 4

Possible to order in mirror image.

Possible to order in mirror image.

L - Left R - Right C - Center - configuration of the pattern position relative to the center of the panel.

17 | www.drutex.eu www.drutex.eu





ALASKA 1













ALASKA 3 (L) (R) INOX

The option to order in mirror image.

INOX

L - Left R - Right C - Center - configuration of the pattern position relative to the center of the panel.

www.drutex.eu | 18 19 | www.drutex.eu




ARIZONA 2



ARIZONA 2 INOX













L - Left R - Right C - Center - configuration of the pattern position relative to the center of the panel.



COLORADO 1 (C) INOX

The option to choose option without INOX.



The option to order in mirror image.



FLORIDA 1 (L) (R) INOX

The option to order in mirror image.



FLORIDA 2 (L) (R)





FLORIDA 3 (L) (R)

The option to order in mirror image.





L - Left R - Right C - Center - configuration of the pattern position relative to the center of the panel.



HAWAII 1 (C) INOX



HAWAII 2 (C) INOX



HAWAII 3 (C) INOX




HAWAII 4



HAWAII 5 (L) (R)

Horizontal cutter on the whole leaf width, The option to order in mirror image.



L - Left R - Right C - Center - configuration of the pattern position relative to the center of the panel.













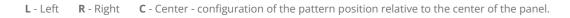




The option to order in mirror image.













NEW YORK 2 (L) (R)

The option to order in mirror image.





NEBRASKA 1 (L) (R) (C) The option to order in mirror image. Only available with selected pull handles.



NEW JERSEY 1 INOX The option to choose without INOX.

Only a steel spacing edge can be used.



TEXAS (L) (R) (C)



TEXAS (L) (R) (C) INOX



TEXAS WOOD (L) (R)

The option to order in mirror image. Wood design only from the outside. The option to order in mirror image. Only available with selected pull handles.

L - Left R - Right C - Center - configuration of the pattern position relative to the center of the panel.

29 | www.drutex.eu www.drutex.eu | 28






OHIO INOX



PENNSYLVANIA 1 INOX



The option to order in mirror image.



PENNSYLVANIA 2 (L) (R) INOX

The option to order in mirror image.



PENNSYLVANIA 3 (L) (R) INOX

The option to order in mirror image.



PENNSYLVANIA 4

Only glass with matt foil available.



PENNSYLVANIA 5 (L) (R)

The option to order in mirror image.

PENNSYLVANIA 6

or image. Only glass with matt foil available.

L - Left R - Right C - Center - configuration of the pattern position relative to the center of the panel.

The functions, utility values, aesthetics, functionality and comfort of using the doors are also determined by extra equipment in the form of hinges, anti-burglary fittings, rosettes, thresholds, or smart control access systems. The wide range of choices can meet with all door designs.

32

DOORS WITH ALIGNED PANEL





Both-side aligned panel, 77 mm thick.

DOORS WITH BATCH PANEL



36 mm thick batch panel.

EXTRA OPTIONS AVAILABLE:



Sandblasted glass.



Hidden hinges invisible when the door is closed.



Anti-theft bolt.



Panel with cutters of 6 mm and more width (12 mm as standard).



Ring rosette, emergency function insert.



Stainless steel INOX application.



"Day/night" type of solutions.



Smart access systems.*

DRUTEX ENGINEERED FOR YOU

AVAILABLE COLOUR SCHEME

RAL 7016 MATT AND 9016 MATT AS STANDARD

In the interest of producing the highest quality doors, based on one of the world's most modern powder coating plants, Drutex offers a wide range of paint coatings colours. Among them, depending on the expected aesthetics, metallic paints with structure, matt paints, or even paints ensuring special effects.

COLOUR PALETTE

ILLUSTRATIVE SMOOTH MATT PAINTS

Create an aesthetic matt finish.

RAL and Aluprof Colour Collection*.



Pearl colours:


1035 | 1036 | 2013 | 3032 | 3033 | 4011 | 4012 | 5025 | 5026 | 6035 | 6036 | 7048 | 8029 | 9022 | 9023 possible to make with an extra charge.

ILLUSTRATIVE METALLIC PAINTS WITH STRUCTURE

Get a modern industrial vibe.







UNAVAILABLE RAL COLOURS (up-to-date list at your dealer):

1035 | 1036 | 2013 | 3032 | 3033 | 4011 | 4012 | 5025 | 5026 | 6035 | 6036 7048 | 8029 | 9022 | 9023 | 1026 | 2005 | 2007 | 3024 | 3026 | 6038.

ILLUSTRATIVE SPECIAL EFFECT PAINTS

Noble finish in accordance with the nature.

Anodic Bronze



Anodic Brown

ALUMINIUM SYSTEM

Facade with venetian blinds, MB-86 SI doors with fanlight, New York 2 model, anthracite colour.



Facade with venetian blinds, MB-86 SI doors with sidelight and fanlight, Texas INOX model, light grey colour.



ALUMINIUM SYSTEM

Facade with venetian blinds, MB-86 SI doors with sidelight and fanlight, Pennsylvania 4 model, anthracite colour.



Aluminium facade, MB-86 SI doors with sidelight and fanlight, New York 1 model, anthracite colour.





PVC DOORS

Drutex's PVC doors are based on the original IGLO systems produced only from primary material guaranteeing optimal parameters in terms of stability, durability, lasting, and energy efficiency. Its additional advantage is the high acoustic insulation level. Owing to the wide colour scheme based on reputable Renolit foils, varied infills and modern fittings, as well as multiple extra equipment options, the doors can perfectly match a building's architecture and interior aesthetics.

INFILLS — COLOUR SCHEME — EXTRAS

D. 46 D. 52 D. 72



IGLO ENERGY SYSTEM

Iglo Energy doors are synonymous to modern design, energy efficiency, beautiful model manufacture, aesthetics and perfect functionality. Great thermal insulation parameters of the doors are a result of using high quality constructional materials, as well as including a specially designed threshold with a thermal break and innovative sealing system.



The option of producing the doors using V-Perfect technology (so-called thin weld).

TECHNICAL DATA




82 mm



 $Ud = 0.8 W/(m^2K)^*$

www.drutex.eu





SYSTEM STRUCTURE

Frame made of 7-chamber PVC system. Installation depth of the system amounts to 82 mm.

Extra Options Available:



Swisspacer Ultimate warm spacing edge in 3 colour variants.



Client proposed infill design made of mullions, glass and



The option of producing the doors using V-Perfect technology (so-called thin weld).



A wide range of Renolit foil colours on white and brown core (pp. 52-53).

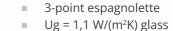


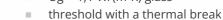


22,5 mm to 49,5 mm thick infill (glass) and 36 mm thick batch














The option to choose V-Perfect weld.

1 mm reinforcement.

36 mm thick batch panel.

Equipped with full 2-millimeter reinforcement in the frame and leaf (closed).



Glass with increased acoustic insulation, toughened, laminated (safety and anti-burglary), ornamental, sun protective, and sandblasted glass.



Sidelights (pp. 88-89).



An espagnolette with a motor, equipping it to work with a smart



A "day/night" type of espagnolette (recommended when choosing a pull handle).







IGLO 5 SYSTEM

These have a perfect combination of aesthetics, innovative solutions and functionality. The doors are equipped with an aluminium threshold with a thermal break as standard.



The option of producing the doors using V-Perfect technology (so-called thin weld).


TECHNICAL DATA






 $Ud = 1,0 W/(m^2K)^*$

www.drutex.eu





SYSTEM STRUCTURE

Frame made of 5-chamber PVC system. Installation depth of the system amounts to 70 mm.

Extra Options Available:



Swisspacer Ultimate warm spacing edge in 3 colour variants.



Client proposed infill design made of mullions, glass and



The option of producing the doors using V-Perfect technology (so-called thin weld).



A wide range of Renolit foil colours on white and brown core



22,5 mm to 41 mm thick infill (glass) and 36 mm thick batch

S As Standard:

- 3- point espagnolette
- 3 two-winged hinges
- Ug = 1,1 W/(m^2 K) glass threshold with a thermal break
- aluminium handle
- mounting insert
- opening to the inside.



The option to choose V-Perfect weld.

36 mm thick batch panel.

1 mm reinforcement.

Equipped with full 2-millimeter reinforcement in the frame and leaf (closed).



Glass with increased acoustic insulation, toughened, laminated (safety and anti-burglary), ornamental, sun protective, and sandblasted glass.



3-winged hinges.



Sidelights (pp. 92-93).



A "day/night" type of espagnolette (recommended when choosing a pull handle).













PVC DOORS INFILL DESIGNS

In Drutex's offer, there are many infill models dedicated to PVC doors. These models enable the design to be adopted to the aesthetics of the house or apartment interior, as well as to the form of the building, allowing for architectural consistency.





ALASKA 1 INOX



ALASKA 2 INOX



ARIZONA 1 INOX



ARIZONA 2 INOX



FLORIDA INOX (L) (R)

The option to order in mirror image.

L - Left R - Right C - Center - configuration of the pattern position relative to the centre of the panel.

PVC DOORS INFILL DESIGNS





The option to order in mirror image.



COLORADO INOX




INOX



INOX



MONTANA 1 INOX



MONTANA 2 (L) (R) INOX

The option to order in mirror image.



MONTANA 3 (L) (R) INOX

The option to order in mirror image.



NEBRASKA (L) (R) (C) INOX

The option to order in mirror image.

L - Left R - Right C - Center - configuration of the pattern position relative to the centre of the panel.

49 | www.drutex.eu www.drutex.eu | 48

PVC DOORS INFILL DESIGNS



OHIO INOX



PENNSYLVANIA 1 INOX



PENNSYLVANIA 2 (L) (R) INOX

The option to order in mirror image.



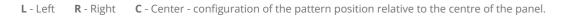
PENNSYLVANIA 3 (L) (R) INOX


The option to order in mirror image.



NEW JERSEY INOX

Only a steel spacing edge can be used.





Chocolate Brown

887505-167



PVC DOORS COLOURS

The rich Iglo Energy and Iglo 5 doors colour scheme combined with the wide range of infills allows for almost unlimited possibilities of matching the design and aesthetics of the doors to the client's personal preferences and needs. The excellent quality of the Renolit foils used in the production guarantees the highest quality, colour durability and lasting.

52

RENOLIT FOILS ILLUSTRATIVE COLOURS



Slate

1.0065002-097

Slate Grey Smooth

02.11.71.000040-097



Dark Green

612505-167



701605-097

Turner oak

F470-3001

Golden Oak

2178001-167


Basalt Grey

70125-097



Nut

2178007-167



Quartz Grey Smooth

703905-097

^{*} Printout may differ from reality.

IGLO ENERGY SYSTEM

Windows and doors with sidelights, produced in Iglo Energy system, anthracite colour.



Windows and doors with sidelights, produced in Iglo Energy system, RS Styrofoam roller shutters, light grey colour.



IGLO ENERGY SYSTEM

Iglo HS, PSK Iglo Energy, TEXAS Inox front doors with fanlight, anthracite colour.



Iglo HS, PSK Iglo Energy, TEXAS INOX front doors with fanlight and sidelight, anthracite colour.





SOFTLINE 68 WOODEN DOORS

Exterior wooden doors in the Softline system made of pine or meranti wood are distinguished, not only by their high quality and elegance, but they also meet rigorous constructional requirements, simultaneously ensuring a high level of security and comfort of use.

CHARACTERISTICS — COLOUR SCHEME — EXTRAS



SOFTLINE 68 SYSTEM DOORS

The highest quality wood used for production, glued in 3 layers, 68 mm thick, are the basis of classic design, high durability, high stability of the doors and the highest production quality. Drutex wooden doors, nevertheless, are more than just elegant in design and sophisticated in look, they are also excellently insulated. The doors are equipped with an aluminium threshold with a thermal break, as standard.

TECHNICAL DATA



68 mm



 $Ud = 1,1 W/(m^2K)^*$

www.drutex.eu







SYSTEM STRUCTURE

The doors are made of three-layer square timber based on meranti or pine wood. The installation depth amounts to 68 mm.

Extra Options Available:



Swisspacer Ultimate warm spacing edge in 3 colour variants.



Client proposed infill design made of mullions, glass and infill panel (pp. 100-101).



The choice of colour from azure and opaque paints (pp. 62-63).



The addition of sidelights (pp. 88-89).

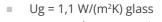


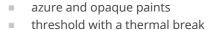
The addition of 24 mm to 32 mm thick glass.

S As Standard:

















Possibility of appliyng horizontal, vertical and oblique cutters.



Possibility of producing 140 mm thick leaf (110 mm as standard).




The addition of glass with increased acoustic insulation, toughened, laminated (safety and anti-burglary), ornamental, sun protective, and sandblasted glass.





The rich range of opaque paints, provides 100% protection for the wooden structure. Transparent paints (azure) emphasise the structural characteristics of the given wood type and display the appropriate tint at the same time. The wooden exterior doors are a perfect solution for clients who value not only classic designs but also modern trends.

62



PINE ILLUSTRATIVE COLOURS



Light Oak White (opaque)



Mahogany



Dark Oak

i Depending on the type of wood used, the colour may differ f rom the pattern.



Nut

Palisander

MERANTI ILLUSTRATIVE COLOURS



Light Oak



White (opaque)



Meranti Mahogany



Teak





Dark Oak



Palisander

*Printout may differ from reality.

SOFTLINE 68 SYSTEM

Windows and doors with sidelight and fanlight, produced in Softline 68 system, meranti wood, light oak colour.



Windows and doors with sidelight and fanlight, produced in Softline 68 system, meranti wood, palisander colour.

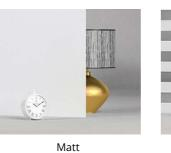


DRUTEX ENGINEERED FOR YOU

GLASS


When choosing the front doors with glass, it is necessary to take into account the different types of glass available, ranging from energy-saving through acoustic, safe, anti-burglary, sun protective and also glass with limited transparency, ornamental and matt.





-









GLASS TYPES





Chinchilla Ornament



Delta Ornament



Silvit Ornament



Cathedral Ornament





Master Carre Ornament Rain Ornament



Antisol Green



Antisol Brown



Antisol Grey



Antisol Blue



Mirastar

MORE DESIGNS



SANDBLASTED GLASS

NEW!

New technology of sandblasted glass production allows achievements in high levels of individualism and personalisation of door projects. Besides the wide range of standard patterns, it is possible to produce any graphics. Notably, the sandblasting process can be applied on both sides of the glass.

MORE DESIGNS

ILLUSTRATIVE PATTERNS OF SANDBLASTING

possibility of making any graphics in agreement with the manufacturer











Tint 3

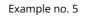
Tint 2

Tint 1

Example no. 52



Example no. 1





Example no. 6



Example no. 32



Example no. 53



ILLUSTRATIVE PATTERNS OF SANDBLASTING

- possibility of making any graphics in agreement with the manufacturer
- possibility of sandblasting in 3 tints of grey



Example no. 9



Example no. 13 Example no. 14



Example no. 10



Example no. 15

Example no. 11



Example no. 12



Example no. 16



Example no. 17



Example no. 19



Example no. 18



Example no. 20





PULL HANDLES

Pull handles used for front doors are distinguished not only by their high aesthetic properties, but also by their functionality and durability. It is highly recommended to include with the pull handles: "day/night" espagnolette and smart access systems, which further enhance the functionality.

Q10 with an optional QA10 finger print reader

The use of the pull handle is an option for doors aligned on both sides only. Available lengths: 120 cm and 180 cm.

The use of the pull handle is an option for doors aligned on both sides only. RAL 9005 fine structure. Available length: 160 cm.





P10 D

Pull handle made of stainless steel and natural oak wood in golden oak colour. The use of the pull handle is an option for MB-86 SI doors aligned on both sides only.

Available lengths: 120 cm, 160 cm.

KA1

Pull handle with an option of backlighting with led strip in cold white or RGB colours, controlled with a remote. Available only for MB-86 SI doors aligned on both sides.

Available length: 160 cm.



Q45RX

Available lengths: 80 cm and 120 cm.

P45 and P45L

Available lengths: P45 - 58 cm P45L - 120 cm, 180 cm.



Z1L

Available lengths: range from 100 cm to 250 cm.



72

DRUTEX ENGINEERED FOR YOU

HANDLES

Handles used for front doors are distinguished not only by their high aesthetic properties, but also by functionality and durability. Because of the large range of colour variants, it is possible to match handles with both the door and building colours.

Stainless steel handles, available for aluminium doors:

35A/1200

35A/1200 G1










Handle with divided plate, R32/1200 model (only for aluminium doors).



30A/1006 G1 Knob

Standard aluminium knob available in PVC, aluminium, and wooden doors systems, available in colours:

white, silver, olive, and brown.



RAL 9005 with an extra charge.





30A-1006 Handle

Standard aluminium handle available in PVC, aluminium, and wooden doors systems, available in colours:

white, silver, olive, and brown.



RAL 9005 with an extra charge.

Ring rosette.



Knob 30A/1040G

30A/1040 handle

Stainless steel handles available in PVC and wooden doors:

ACCESS CONTROL

Ensuring security is an imperative and important door function. Therefore, Drutex doors can be optionally equipped with systems ensuring a high security level and at the same time providing protection against burglary.

Doors equipped with smart access control systems guarantee both, functionality and comfort of use.



EXTRAS



Fingerprint EKEY dLine



Bluetooth IDENCOM keyboard



Ekey keyboard (black).



Ekey keyboard (steel).



IDENCOM keyboard.



INDECOM RFID reader.



INDECOM fingerprint reader.



SOMMER reader.



EKEY fingerprint reader (steel).



EKEY fingerprint reader (steel).

SMART HOME

Open and close doors remotely or on site! TaHoma Somfy automatics allow for adjustment of all home devices to meet the client's needs. With a smartphone, clients can achieve constant supervision and, if necessary, access to systems installed in the house at any time of the day or night.

OPEN DOORS, WICKETS, GATES, CONTROL LIGHTING, ROLLER SHUTTERS AND VENETIAN BLINDS FROM ANY PLACE IN THE WORLD

doorbox

Integrated, miniature driver of: electric bolts, electro-catches, and safety valves intended for access control.

Advantages:

- works with virtually all electric locks on the market.
- allows the allocation of access to multiple people--family, gardener, friends.
- does not require any extra devices.
- allows the control of multiple access points from a single application.
- close/open control in real time.





Home Application for a Smartphone

Using the wBox home application with a smartphone enables management of all automatics in the garden or home. This can be accessed from the internet with the home WiFi or from anywhere in the world.



www.drutex.eu | 76





THRESHOLDS

The threshold is an extremely important element of the doors. Not only, does it determine the energy efficiency values of the system, but also the comfort of use.

Aluminium Threshold with a Thermal break


Used mainly for exterior doors, perfectly stiffens the structure and improves the comfort of use.





Combi Threshold

It is a perfect fit for interior and exterior doors, distinguished by very good thermal insulation values.



Zero Threshold

Combi Plan 0 mm threshold. May be aligned with the finished floor, with the option to use with linear drainage.

TYPES OF THRESHOLDS FOR INDIVIDUAL SYSTEMS

MB-45



Threshold with a visor (as standard).



Low threshold (7,5 mm high).



No threshold, brush.



Threshold with an automatic gasket.

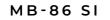
MB-79N SI



Standard threshold.



Threshold with an automatic gasket.





Standard threshold.



Threshold with an automatic gasket.

SOFTLINE 68



Standard threshold.





EXTRA EQUIPMENT

Modern exterior doors fulfil many different functions and the choice of elements constituting the extra equipment in the form of letterboxes, hinges, spyholes, or so called self-closers, determines the aesthetics, durability, and comfort of use.

Letterbox





OTHER

SELF-CLOSERS

HINGES







Swisspacer Ultimate warm edge (available colours: black, brown, grey)



Electro-catches



Locking sensor



DORMA TS PROFILE Standard rail or with a blockage. Available colours: white, grey, brown, black.



DORMA ITS96 Hidden, for MB-86 SI aligned panel doors without sidelights.



DORMA TS93 BASIC Standard rail or with a blockage. Available colours: white, grey, black.



Roller hinge for aluminium



3-winged hinge for aluminium



Hidden hinge for aluminium



3-winged hinge for PVC



DOORS WITH EXTRA SECURITY EQUIPMENT

Safe front doors are an investment of peace and comfort in life for residents. Aluminium exterior doors, produced in accordance with the RC2 norm, provide safety, design, and acoustic insulation simultaneously. Anti-burglary doors are secure from being opened with tools such as crowbars or screwdrivers. Available also in the PVC system.



ESPAGNOLETTE

Doors equipped with an automatic espagnolette is an investment in security, as it provides increased protection. An espagnolette guarantees constant pressure on the entire height of the doors, which results in tightness and thermal insulation. The easy and silent closure is another important feature, because of the standard cranked pawls.



Automatic Door Espagnolette

The option of integration with a motor and access control system.

INSERT PLATE WITH ANTI-**BURGLARY PROTECTION**

Ensures anti-drill protection. Available only and exclusively in MB-86 SI system doors in the RC2 anti-burglary class.



Anti-theft Pins



MB-78 EI FIRE-RATED DOORS

An undesirable event, that is feared and planned to avoid, is a fire. When in the home, fire-rated doors may be useful in separating the boiler room from the rest of the house. The use of fire-rated doors in large construction projects, such as office buildings and factories, is a necessary requirement. These doors close fire zones, limiting losses in the case of fire and in many situations protecting human life.



FIRE-RATED

Drutex fire-rated doors are an integral part of a technically advanced fireproof system, which is characterised by both tightness and fire insulation. The system achieves a fire resistance class of EI30 to EI60. Durable and solid system construction is guaranteed because of the stable aluminium profile which includes being equipped with special profiled thermal breaks.



ADVANTAGES:



thermally insulated aluminium profiles with a depth of 78 mm



fire-rated glass, wish and from a range of glass types fire-rated glass, with options to choose



fittings meeting fire-rated requirements



special swelling and ceramic sealing, preventing smoke and fire access



wide range of RAL colours, special colours and structures (pp. 34-35)



20 mm to 45 mm and 47 mm to 49 mm thick





DOOR CONSTRUCTIONS

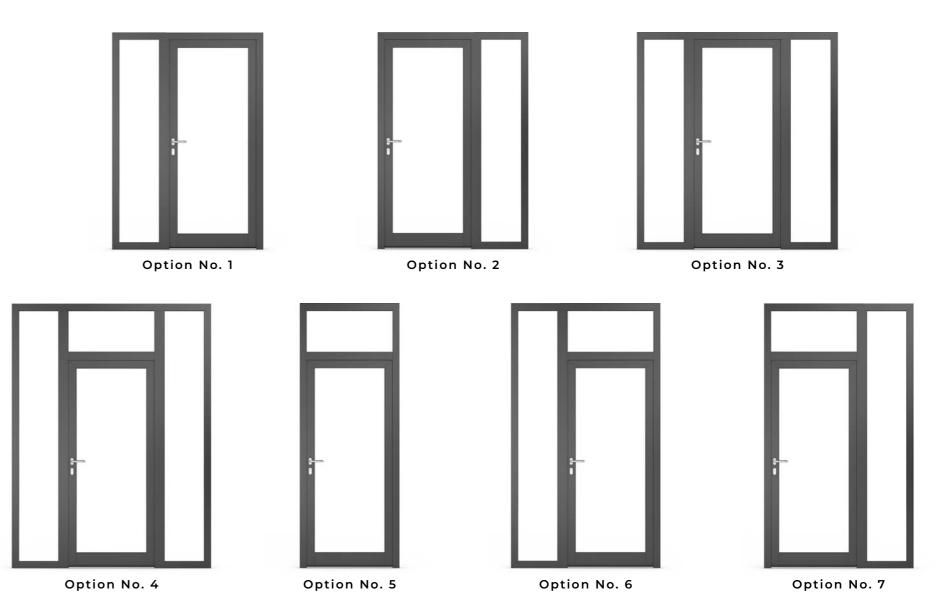
Modern architecture often requires the construction of doors to have varied dimensions, shapes, or specifications. Not only do these elements determine the appearance, but also the usability, the stability and durability of the doors.



MORE LAYOUTS



THE OPTION OF SIDELIGHT(S)





ANTI-PANIC FITTINGS

Security in a specific building can depend on quick and efficient evacuation. With the effect of pressure, panic, and real threats, public buildings have to provide for the evacuation of premises in the shortest possible time. Therefore, the anti-panic fittings used in doors is a product which directly influences security, health and life.



SURFACE

Anti-panic rod meeting the highest standards of security.



GROOVE

Option of applying anti-panic rod or handle.






MULLIONS IN ALUMINIUM AND PVC DOORS



MULLIONS




EXAMPLES OF MULLION PATTERNS



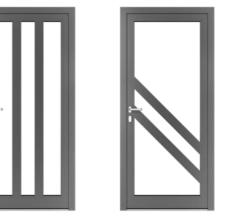




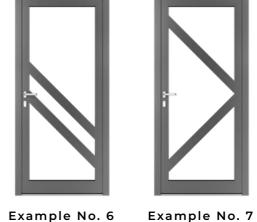








Example No. 5





Example No. 8



Mullions used in Drutex doors not only increase the stability of a door, but also allow for unique and individualised aesthetics.



MULLIONS

EXAMPLES OF MULLION PATTERNS















MULLIONS IN WOODEN DOORS

SOFTLINE 68

A wide range of mullion patterns allows for stylistic consistency with the exterior and interior architecture of the building.



MULLIONS









Example No. 4









Example No. 8

96 www.drutex.eu

SYSTEM COMPARISON

















INFORMATION	MB-86 SI	MB-79N SI+	MB-45	IGLO ENERGY	IGLO 5	SOFTLINE 68	MB-78 EI FIRE-RATED
MATERIAL	ALUMINIUM	ALUMINIUM	ALUMINIUM	PVC	PVC	MERANTI or PINE	ALUMINIUM
COLOURS	RAL mat, RAL fine structure, RAL metallic, wood-like, anodes	RAL mat, RAL fine structure, RAL metallic, wood-like, anodes	RAL mat, RAL fine structure, RAL metallic, wood-like, anode	Renolit	Renolit	RAL and AZURE colours	RAL mat, RAL fine structure, RAL metallic, wood-like, anodes
INSTALLATION DEPTH	77 mm	70 mm	45 mm	82 mm	70 mm	68 mm	78 mm
UD	Ud=0,9 W/(m ² K)*	Ud=1,0 W/(m ² K)**	internal application	Ud=0,8 W/(m ² K)**	Ud=1,0 W/(m²K)***	Ud=1,1 W/(m ² K)****	Ud=1,7 W/(m ² K)****
V-PERFECT WELD	No	No	No	Yes*****	Yes*****	No	No
INFILL	15-60 mm (glass) 36 mm (batch panel) 77 mm (overlay panel)	16-54 mm (glass) 36 mm (batch panel)	6-24,5 mm (glass)	22,5-49,5 mm (glass) 36 mm (batch panel) own design with mullions, glass and panel	22,5-41 mm (glass) 36 mm (batch panel) own design with mullions, glass and panel	24-32 mm (glass) own design with mullions, glass and panel	20-45 mm (glass) 47-49 mm (glass) batch panel
STANDARD ESPAGNOLETTE	3-point automatic	3-point automatic	3-point automatic	3-point automatic	3-point automatic	3-point hook	single lock
ESPAGNOLETTE WITH AN EXTRA CHARGE	"day/night" type of espagnolette, 5-piont lock, 1 lock	"day/night" type of espagnolette, 5-piont lock, 1 lock	"day/night" type of espagnolette, 5-piont lock, 1 lock	"day/night" type of espagnolette, hook and bolt	"day/night" type of espagnolette, hook and bolt	1 lock, 5-point lock	1 lock
STANDARD HINGES	3 two-winged hinges for both-side aligned doors	3 two-winged hinges	3 two-winged hinges	3 two-winged hinges	3 two-winged hinges	3 roller hinges	3 or 4 two-winged hinges
HINGE OPTIONS	3-winged, roller, hidden hinges	3-winged, roller, hidden hinges	3-winged hinges	3-winged hinge	3-winged hinge		3-winged hinge

Calculation of the Ud coefficient carried out for a single-leaf doors with dimensions of 1100x2300 mm, applies to p. 98:

www.drutex.eu | 98

^{*} for doors in WASHINGTON ZERO model with both-side aligned panel.

^{**} glass with argon and Swisspacer Ultimate TMP4/U18/FL4/U18/TMP4 spacing edge.

Calculation of the Ud coefficient carried out for a single-leaf doors with dimensions of 1100x2300 mm, applies to p. 99:

^{**} glass with argon and Swisspacer Ultimate TMP4/U18/FL4/U18/TMP4 spacing edge.

^{***} glass with argon and Swisspacer Ultimate TMP4/U14/FL4/U14/TMP4 spacing edge.

^{****} on meranti wood – glass with argon and Swisspacer Ultimate TMP4/U10 /FL4/U10/TMP4 spacing edge.


^{*****} Polflam glass EI30/S16/TMP4 ESG with galvanised steel spacing edge.

^{******} solution available with an extra charge depending on the market, in Poland without extra charge.

SEE ALSO

WINDOWS







ROLLER SHUTTERS, VENETIAN BLINDS, MOSQUITO NETS

vww.drutex.eu | 100

Drutex is currently one of the leading producers of windows and doors in Europe. Not only, is it one of the most innovative and reliable polish brands, but also a calling card of polish entrepreneurship success' in the whole world.

The company, based in 100% on polish capital, from the beginning is managed by its founder, Leszek Gierszewski.

Thanks to the guaranteed high quality, rich offer, technological advancement, own laboratories, high efficiency of operation, really short lead and delivery time, year by year we grow our addressee net. Each product is custom-made, produced for a specific customer.

We offer PVC, aluminium, and wooden windows and doors, roller shutters, venetian blinds, facades, and winter gardens.

Window-door joinery, branded with the DRUTEX logo, reaches six continents.

We have been appreciated by millions of satisfied customers and independent experts, granting the company with many prestigious awards. The most important ones include: Forbes Diamond, EU Standard, European Medal, Superbrands Title, Plus X Award 2017.



up to 7000 windows daily



4000

employees





115 M sq. m surface production



Fast delivery time

